www.arccjournals.com

EFFECTS OF HARVEST TIME ON HAY YIELD AND QUALITY OF DIFFERENT BITTER VETCH (VICIA ERVILIAL.) LINES

Mahmut Kaplan*, Sati Uzun and Kagan Kökten¹

Department of Field Crops, Faculty of Agriculture, University of Erciyes, Kayseri, Turkey

Received: 13-02-2013

Accepted: 15-11-2013

ABSTRACT

This study was carried out in Kayseri Province of Turkey in the years 2011 and 2012 for two years to determine the effects of harvest time on hay yield and quality of different bitter vetch genotypes. A total of 16 different bitter vetch (*Vicia ervilia* L.) lines supplied from EMRI, DATAE and ICARDA were used as the plant material of the field experiments. Experiments were carried out in randomized block design with 3 replications. Bitter vetch lines were harvested at flower-set, full-bloom and podset periods. Green herbage and hay yields, crude protein (CP), protein yield (PY), crude ash (CA), condensed tannin (CT), acid detergent fiber (ADF) and neutral detergent fiber (NDF) characteristics were investigated. Results revealed increasing ADF-NDF ratios, green herbage and hay yields and decreasing crude protein, crude ash and condensed tannin ratios with the progression of harvest time. Pod-set period was determined as the proper harvest time. The lines VE-16, VE-5, VE-1, VE-2 and VE-6 were considered as primary lines to be used in further breeding research and agricultural activities of the region with regard to hay yield and quality.

Key words: Bitter vetch, Condensed tannin, Harvest time, Hay yield, Protein.

INTRODUCTION

Forage legumes not only supply forage for livestock feeding but also enrich soil organic matter content and leave better soil conditions for subsequent crops (Bashag and Gul, 2005). Bitter vetch is highly resistant against drought and therefore it is widely cultivated in various parts of Anatolia for grain forage (Serin *et al.*, 1997) and fodder. It can be cultivated over wide range of soil and topographical conditions in which several other crops are not able to be economically cultivated. Lime-deficient lands, stony and hilly sites can also be used for bitter vetch cultivation (Ayan *et al.*, 2006).

Harvest time, environmental conditions and agronomical characteristics are the most significant factors affecting the forage quality (Buxton *et al.*, 1985; Kamalak *et al.*, 2005a,b). Digestibility of forage decreases with increasing cellulose and lignin contents due to aging of plants (Van Soest, 1994; Wilson *et al.*, 1991; Monison, 1980). The ratio of shoots with higher cellulose and lignin contents increases, ratio of leaves and consequently the quality of forage decreases with the progression of growth. There are a few researches carried out about intra-specific variations in production and breeding characteristics such as fodder; kernel and hay quality characteristics. Such studies even are limited with only a few species (Larbi *et al.*, 2011).

Objective of this study is to determine the effects of harvest time on hay yield and quality of bittervetch lines to be cultivated in semi-arid regions like Central Anatolia and able to be used in further breeding researches.

MATERIALS AND METHODS

Experimental Design: A total of 16 different bitter vetch lines were used as the plant material of the experiments. Initials and origins of lines are given in Table 1. Experiments were conducted during the cropping seasons of the years 2011 and 2012. Plants were sown at the end of April and harvested at different periods in June of both experimental years.

^{*} Corresponding author's e-mail: mahmutk@erciyes.edu.tr

¹Department of Field Crops, Faculty of Agriculture, University of Bingol, Turkey

hitiak	Full name	Origin	Initials	Full name	Onigin
VE-1	F VE 2799 Sel 2510	ICARDA	VE-9	IFVE-248(103)	DATAE
VE-2	IFVE 2801 Sel 2511	ICARDA	VE-10	IFVE-2698(105)	DATAE
VE-3	IFVE 2804 Sel 2513	ICARDA	VE-11	IFVE-2793(106)	DATAE
VE-4	IFVE 2852 Sel 2517	ICARDA	VE-12	IFVE-2797(107)	DATAE
VE-5	IFVE 2943 Sel 2519	ICARDA	VE-13	IFVE-3977(109)	DATAE
VE-6	FVE 2849 Sel 2522	ICARDA	VE-14	IFVE-2981(110)	DATAE
VE-7	IFVE 2542 Sel 2563	ICARDA	VE-15	Tetikan	EMRI
VE-8	IFVE 4654 Sel 2644	KARDA	VE-16	Gistik	EMRI

TABLE 1: Initials and origins of bitter vetch (Vicia ervilia L.) lines used in this study.

ICARDA: International Center for Agricultural Research in the Dry Areas; DATAE: Southeastern Anatolian Research Institute; EMRI; Eastern Mediterranean Research Institute

Together with sowing, 50 kg/ha N and 100 kg/ha P_2O_5 were provided as base fertilizers. Amount of seed perhectare was determined by using thousandkernel weight. Row spacing was arranged as 30 cm and plot sizes were 8 x 1.8 m. Side rows and 50 m strips at plot heads were discarded as side effects. Each harvest was performed from a plot area of 2 x 1.2 m². Plants were harvest at three different periods as of flower set, full-bloom and pod-set. Harvested plants were diied at 70 °C to get hay yield.

Research site: Soil samples were taken from 0-30 cm and analysis results are given in Table 2. Soil texture of the site is "sandy-loam". Soils of the year 2011 were slightly alkaline, unsaline and calcareous with low available phosphorus and significantly low organic material content. Soils of the year 2012 were highly alkaline, unsaline and calcareous with low available phosphorus and insufficient organic material content (Lindsay and Norwell, 1969; FAO, 1990; TOVEP, 1991).

While the temperatures during the first year of experiments were close to long term averages, they were higher than long term average during the second experimental year. Precipitations were significantly low in April of the second year: Precipitation was higher than long term averages in the first year (Fig 1).

Chemical composition: Dry samples were milled through 1 mm sieve and used for analysis. Crude ash content of samples was determined by burning at 550 °C for 8 hours. Kjeldahl method was used to determine the nitrogen (N) content of dried samples

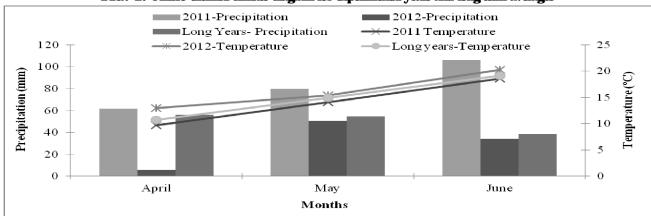


FIG. 1: Ombro-thermal climate diagram for experimental years and long-term averages

Years	Texture			рН	Org. Mat.	Lime	K ₂ 0 kg/ha	P ₂ O ₅ kg/ha	EC	
	% Clay	% Sil t	% Sand	Class		%				
2011	10.23	27.14	62.63	Sandy-bam	7.54	0.62	1.09	11 23.5	64.2	0.26
2012	9.29	16.97	73.74	Sandy-bam	820	1.25	5.48	1268.1	45.1	0.14

TABLE 2: Physical and chemical characteristics of soils of experimental site.

taken from the plots. Crude protein was calculated by using the equation of Nx6.25 (AOAC 1990). Tannin was determined in accordance with Makkar *et al.*, (1995); NDF in accordance with Van Soest and Wine (1967) and ADF in accordance with Van Soest (1963) by using ANKOM 200 Fiber Analyzer (ANKOM Technology Corp. Fairport, NY, USA).

Statistical analysis: Variance and correlation analysis on data were performed by using SAS (SAS Inst., 1999) statistical software. Duncan test was used to test the difference between means.

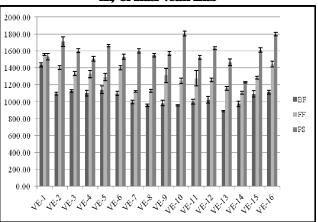
RESULTS AND DISCUSSION

The difference between lines with regard to crude protein, crude ash, ADF and NDF contents were found to be significant at 1% level for harvest time, harvest time x line, genotype x year; harvest time x year; harvest time x line x year interactions. While the harvest time x year interaction was found to be significant at 5% with regard to green herbage yield; the difference between lines was found to be significant at 1% for harvest time, harvest time x line, genotype x year; harvest time x line x year interactions. On the other hand, harvest time x year; harvest time x genotype, genotype x year interactions were found to be insignificant with regard to yield and year was found to be insignificant with regard to protein yield.

Green herbage yields of bitter vetch lines at flower-set period varied between 8877.0-14343.1 kg/ha. While the lowest yield was obtained from VE-13 line, the highest value was observed in VE-1 line. The lowest yield at full-bloom was seen in VE-14 with 11068.6 kg/ha and the highest value was obtained from VE-1 with 12293.9 kg/ha. VE-14 yielded the lowest value with 12293.9 kg/ha at podset period and VE-10 yielded the highest value with 18062.1 kg/ha (Fig 2).

With regard to hay yield at flower-set period, VE-7 had the lowest value with 1805.7 kg/ha and VE-3 had the the highest vale with 2802.3 kg/ha. Hay yield of lines at full-bloom varied between 2316.9-3932.6 kg/ha with the lowest in VE-14 and the highest in VE-1. As it was in full-bloom, the lowest yield at pod-set was also seen in VE-14 with 4317.7 kg/ha and the highest yield was obtained from VE-16 with 6054.2 kg/ha (Fig 3).

FIG. 2: Effects of harvest times on green herbage yield (kg ha) of hitter vetch lines

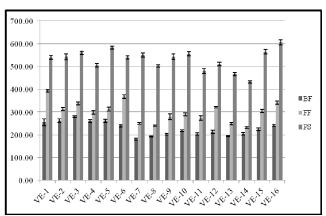


BF: Beginning of Flowering, FF: Full Flowering, PS: Pods of Setting line, year; harvest time x line, line x year; harvest time x line x year at ≤ 0.01 ; harvest time x year at $p \leq 0.05$

ADF ratios of bitter vetch lines at flower-set were between 20.41-22.57% with the lowest ratio in VE-14 and the highest in VE-8. While the lowest value at full-bloom was observed in VE-4 with 21.98%, the highest ratio was seen in VE-2 with 24.80%. At pod-set period, VE-8 yielded the lowest ratio with 22.49% and VE-10 yielded the highest ratio with 27.73% (Fig 4).

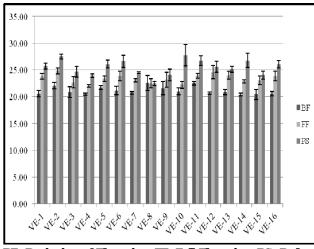
NDF ratios at flower-set vanied between 25.10-31.64% with the lowest value in VE-13 and the highest in VE-6. Ratios at full-bloom were found to be between 29.52-34.10% with the lowest in VE-4 and the highest in VE-5. While the lowest ratio at pod-set was obtained from VE-7 with 33.81%, the

FIG. 3: Effects of harvest times on hay yield (kg/ha) of bitter vetch lines



BF: Beginning of Flowering, FF: Full Flowering, PS: Pods of Setting: line, year; harvest time x line, line x year: 0.01; harvest time x year; harvest time x line x year: non significant

FIG. 4: Effects of harvest times on ADF ratio (%) of bitter vetch lines.



BF: Beginning of Flowering, FF: Full Flowering, PS: Pods of Setting line, year; harvest time x line, line x year; harvest time x year; harvest time x line x year $p \le 0.01$

highest value was seen in VE-1 with 38.96% (Fig 5).

The lowest crude protein ratio was observed in VE-4 at both flower set and full-bloom respectively with 22.12% and 20.87%. The highest value was seen in VE-14 with 24.96% at flower set and in VE-11 with 23.10% at full-bloom. Protein ratio at podset had the lowest value in VE-13 and had the highest value in VE-1 (Fig 6).

The highest crude ash ratio was observed in VE-2 at both flower set and full-bloom respectively with 15.16% and 12.92%. The lowest value was

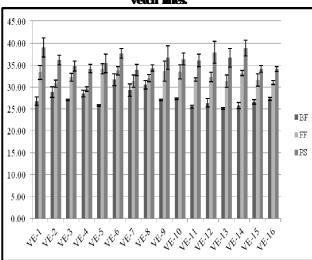
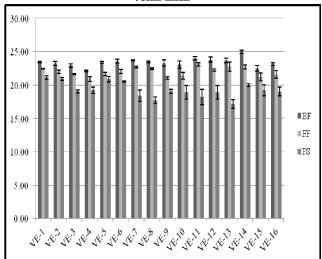


FIG. 5: Effects of harvest times on NDF ratio (%) of bitter vetch lines.

BF: Beginning of Flowering, FF: Full Flowering, PS: Pods of Setting line, year; harvest time x line, line x year; harvest time x line x year; harvest time x line x year $p \le 0.01$

FIG. 6: Effects of harvest times on crude protein (%) of bitter vetch lines.

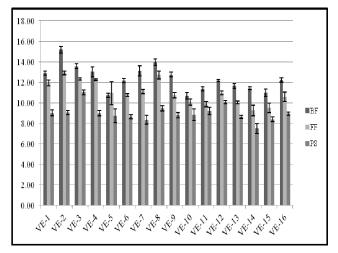


BF: Beginning of Flowering, FF: Full Flowering, PS: Pods of Setting line, year; harvest time x line, line x year; harvest time x year; harvest time x line x year $p \le 0.01$

seen in VE-10 with 10.70% at flower set and in VE-14 with 9.25% at full-bloom. The crude ash ratio at pod-set had the lowest value in VE-14 with 7.49% and had the highest value in VE-3 with 11.03% (Fig 7).

While the lowest protein yield at flower-set was obtained from VE-7 with 427.5 kg/ha, the highest value was seen in VE-3 with 642.2 kg/ha. Protein yield at full-bloom varied between 525.9-822.4 kg/ha with lowest value in VE-14 and the

FIG. 7: Effects of harvest times on crude ash (%) of bitter vetch lines.



BF: Beginning of Flowering, FF: Full Flowering, PS: Pods of Setting line, year; harvest time x line, line x year; harvest time x year; harvest time x line x year; harvest year; harvest time x line x year; harvest year; harves

highest in VE-1. The lowest protein yield at pod-set was observes in VE-13 with 799.1 kg/ha, the highest value was seen in VE-5 with 1215.1 kg/ha (Fig 8).

Condensed tamin ratio at flower-set varied between 0.76-1.03% with the lowest value in VE-4 and the highest in VE-16. The lowest value was observed in VE-12 with 0.58% at full-bloom and in VE-15 with 0.48% at pod-set. The highest value was observed in VE-5 at both full-bloom and pod-set respectively with 0.77% and 0.61% (Fig 9).

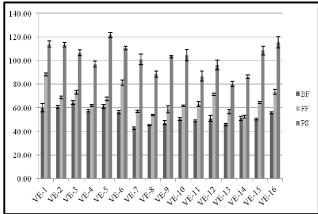
The reason to have significant year x line interaction was mainly due to response of lines against lower precipitations and higher temperatures in the second year of the experiments. Some lines were able to sustain a certain yield levels under low precipitations. ADF and NDF ratios were higher in the second year. Such a difference was mostly due to positive relationship between ADF-NDF and temperature (Sümmen *et al.*, 2011; Galdamez-Cabrera *et al.*, 2002). Temperature was also effective on lower tamin ratios of the second year:

In general, green herbage and hay yields increased with the progression of harvest time. It is a natural phenomenon to have higher yields since structural members increase and new tissues are formed with the progression of ripening (Temel and Tan, 2002). Green herbage and hay yields of present study were similar to yields observed by Mihailovic et al., (2006); Ayan et al., (2006); Larbi *et al.*, (2011) and ICARDA (2008). Ball et al., 2001 reported that the differences in dry matter and protein contents of plant species were mostly due to differences in their genetic characteristics, leaf, shoot and spike ratios, ripening periods, temperature and fertilization conditions. Decline in protein ratios with progression of ripening is generally related to both decreasing protein ratios in leaves and shoots and increasing ratio of shoots with low protein levels to entire plant and conversion of proteins into structural members (Nelson and Moser; 1994; Buxton, 1996; Kamalak *et al.*, 2005ab). Protein ratios of present study at full-bloom were similar to findings of Abd El-Moneim, (1993).

ADF and NDF ratios are significant quality indicators of forage crops (Aydin et al., 2010; Caballero et al., 1995) and such ratios should be low in quality forage since they obstruct the digestibility and consequently decrease the quality of forage. ADF and NDF ratios increase with the progression of growth (Kamalak et al., 2011). Findings of present study were relatively higher than the findings of Larbi et al., (2011).

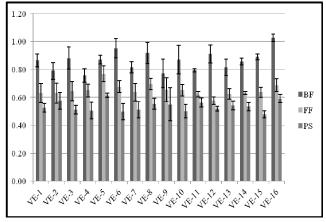
Low level of tannin (2-3% of DM) in ruminant diets may have a beneficial effect through reduced protein degradation in the rumen as a result of the formation of protein-tannin complexes (Barry, 1987). However, due to excessive formation of tannin-protein complexes, CP utilization could be restricted by high tannin level (%5 of DM) and protein may pass through the animal largely undigested (Kumar and Singh, 1984). High level of tannins can

FIG. & Effects of harvest times on protein yield (kg/ha) of bitter vetch lines.



BF: Beginning of Flowering, FF: Full Flowering, PS: Pods of Setting line, harvest time x line, line x year; harvest time x year; harvest time x line x year: $p\leq 0.01$; year: non significant

FIG. 9: Effects of harvest times on condensed tamin (%) of bitter vetch lines



BF: Beginning of Flowering, FF: Full Flowering, PS: Pods of Setting line, year; harvest time x line, line x year; harvest time x line x year: $n \leq 0.01$; harvest time x year: non significant

adversely affect the microbial and enzyme activities (Singleton, 1981; Lohan *et al.*, 1983; Barry and Duncan 1984; Makkar *et al.*, 1989).

This study investigated the effects of harvest time on hay yield and quality of bitter vetch lines able to provide a quality forage source for livestock and and semi-and regions. Results indicated decreasing hay yields, crude protein, crude ash and condensed tanning ratios and increasing ADF and NDF ratio with the progression of harvest time. Therefore, pod-set period was determined as the best harvest time for bitter vetch. Further research may be carried to investigate the hay yield and quality parameters for harvest times implemented when the lowerpods are full or the entire pods are full. Bitter vetch lines of VE-16, VE-5, VE-1, VE-2 and VE-6 are recommended for regional agriculture and breeding activities.

ACKNOWLEDGEMENT

increasing ADF and NDF ratio with the This study was supported by the Erciyes progression of harvest time. Therefore, pod-set University Research Fund (grand No: FBA-10-2997).

REFERENCES

- Abd El-Moneim AM (1993) Agronomic potential of three vetches (*Vicia* spp.) under rainfed conditions. *J. Agron. Crop* Sci 170: 113–120.
- AOAC (1990) Official Method of analysis. 15th. edn. Association of Official Analytical Chemist, Washington, DC. USA,
- Ayan I, Acar Z, Basaran U, Asci O O, Mut H (2006) Determination of forage and grain yields of some *Vicia ervilia* L. Ines in Samsun ecological conditions. *J. Fac. Agric. OMU* 21: 318–322.
- Aydin N, Mut Z, Mut H, and Ayan I (2010) Effect of autumn and spring sowing dates on hay yield and quality of oat (*Avena sativa* L.) genotypes. *Journal of Animal and Veterinary Advances* 9(10):1539-1545.
- Ball DM, Collins M, Lacefield GD, Martin NP, Mertens DA, Olson KE, Putnam DH, Undersander DJ, and Wolf MW (2001) Understanding forage quality. American Farm Bureau Federation Publication 1-01, ParkRidge, IL.
- Barry TN, Duncan SJ (1984) The role of condensed tarmins in the nutritional value of *Lotus pedunculatus* for sheep. I. Voluntary intake. *Brit J Nutr*; 51(3): 485-491.
- Barry TN (1987) Secondary compounds of forages. In, Hacker JB, Ternouth JH (Eds): Nutrition of Herbivores. Academic Press, Sydney. pp. 91-120.
- Babbag M, Gül I (2005) Determination of yield and yield components of some bitter vetch (*Vicia ervilia*(L.) wild.) lines under Diyarbakir conditions. *J. Agric. Fac. HR*, U, 9 (1):1-7.
- Buxton DR, Homstein JS, Wedin WE, and Marten GC (1985) Forage quality instratilied canopies of alfalfa, birdsfood trefoil, and red clover *Crop Sci.*, 25:429-435.
- Buxton DR (1996) Quality related characteristics of forages as influenced by plant environment and agronomic factors. Anim. Feed Sci. Technol. 59:37-49.
- Caballero AR, Goicochea-Oicoechea EL, and Hemaiz-Emaiz PJ (1995) Forage yields and quality of common vetch and oat sown at varying seeding ratios and seeding rates of vetch. *Field Crops Research* 41:135-140.

FAO, (1990). Micronutrient. Assessment at the country leaves an international study. FAO Soils Bulletion 63. Rome.

- Galdamez-Cahiera NW, Coffey KP, Coblentz WK, Turner JE, Scarbiough DA, and Johnson, ZB (2002) Effect of nitrogen fertilization on effective runninal disappearance of dry matter; fiber and selected macro-minerals from common bermudagrass harvested on two different dates. *Arkansas Animal Science Department Report Series*499:41-44.
- ICARDA, (2008) IRAN/ICARDA collaboration, Highlights of Achievements 2005–2006. International Centerfor Agricultural Research in the Dry Areas, Aleppo, Syria (ICARDA and Agricultural Research and Education Organization, Ministry of Jihad-e-eAgriculture, Islamic Republic of Iran (AEERO), Project Report, pp. 47–49).
- KamalakA, Canpolat O, Gurbuz Y, Erol A, Ozay O (2005a) Effect of Maturity Stage on Chemical composition in vitro and in situ dry Matter Degradation of Tumbleweed Hay (*Gundelia tournefortii* L.) *Small Ruminant Research* 58:149-156.
- KamalakA, Canbolat O, Gurbuz Y, Ozkan CO, KizikimsekM (2005b) Determination of Nutritive Value Of Wild Mustard, (Sinapsis arvensis) Harvested at Different Maturity Stages Using in situ and in vitro Measurements. Asian-Australasian Journal of Animal Sciences, 18(9): 1249-1254.
- KamalakA, Atalay AI, Ozkan CO, Kaya E, TatliyerA (2011) Determination of Potential Nutritive Value of *Trigonella Lotschi* Fenzl Hay Harvested at Three Different Maturity Stages. *Kaflas Univ Vet FakDerg* 17(4): 635-640.

Kumar R, Singh M (1984) Tannins: Their adverse role in runninant mutrition. *J Agric Food Chem*, 32: 447-453.

Larbi A, Abd El-Moneim AM, Nakkoul H, Jammal B, Hassan S (2011) Intra-species variations in yield and quality determinants in Vicia species 1. Bitter vetch (*Vicia ervilia* L.). *Animal Feed Science and Technology* 165: 278–287.

Lindsay WL, Norwell MA. (1969). A new DPTA-TEA soil test for zinc and iron. Agron Abstr 61:84–90.

- Lohan OP, Lall D, Vaid J, Negi SS (1983) Utilization of oaktuee fodder in cattle ration and fate of oakleaf tarmins in the runninant system. *Indian J Anim Sci*, 53:1057-1063.
- Makkar HPS, Blummel Becker K (1995) Formation of complexes between polyvinyl pynolidones or polyethylene glycols and tannins, and their implication in gas production and true digestibility *in vitro* techniques. *Brit. J. Nut.* 73: 897-913.
- Makkar HPS, Singh B, Negi SS (1989) Relationship of rumen degradability with microbial colonization, cell wall constituents and tamin levels in some tree leaves. *Anim Prod*, 49:299-303.
- Mihailovic V, Mikic A, Cupina B, Katic S, Karagic D, Patala I, and Eric P (2006) Yield and forage yield components in winter vetch cultivars. Sustainable grassland productivity: Proceedings of the 21st General Meeting of the European Grassland Federation, Badajoz, Spain, 3-6 April, 2006. Volume 11, 255-257.
- Monison, JM (1980) Changes in the lignin and hemicellulose concentration of tenvarieties of temperate grasses with ýncueasing maturity. *Grass Forage Sci.* 92:499–503.
- Nelson CJ, Moser, LE (1994) Plants Factors Affecting Forage Quality. In Forage Quality, Evaluation, and Utilization, G. Fahey (Ed.), American Society of Agron., Madison, Wisconsin, USA, pr 115-154.
- SAS (1999) SAS User's Guide: Statistic. Statistical Analysis Systems Institute Inc., Cary, NC.
- Serin Y, Tan M, and Çelebi HB (1997) Ezzurum yöresine uygun burçak (Vicia ervilia (L.) Wild.) hatlarinin belirlermesi. Tarla Bitkileri Merkez Arastirma Enstitüsü Dergisi, 6(2):13-22.
- Singleton VL (1981) Naturally occurring food toxicants: Phenolic substances of plant origin common in foods. Adv Food Res, 27:149-242.
- Sürmen M, Yavuz T, and Çankaya N (2011) Effects of phosphorus fertilization and harvesting stage on forage yield and quality of common vetch. Journal of Food, Agriculture & Environment, 9(1): 353-355.
- Temel S, Tan M (2002) A Research on Determination of Seeding and Cutting Time in Common Vetch (*Vicia sativa* L.) Under Ezzurum Conditions. *A taturk Univ. Ziraat Fak. Derg.* 33(4): 363-368.
- TOVEP, (1991). Türkiye topraklarý verimilik envanteri. T.C. Tarim Orman ve Köy Ipleri Bakanligi. Köy Hizmetleri Genel Midürligii.
- Van Soest PJ (1963) The use of detergents in the analysis of fibre feeds. II. A rapid method for the determination of fibre and lignin. *Journal of the Association of Official Analytical Chemists*, 46:829-835.
- Van Soest PJ, and Wine RH (1967) The use of detergents in the analysis of fibrous feeds. IV. Determination of plant cell wall constituents. *Journal of the Association of Official Analytical Chemists*, 50:50-55.
- Van Soest PJ (1994) Nutritional ecology of runninants, 2nd ed. Cornel University Pres, pp. 476.
- Wilson JR, Deinum H, Engels EM (1991) Temperature effects on anatomy and digestibility of leaf and stem of tropical and temperate forage species. *Neth. J. Agric Sci.* 39:31–48.